Overview of Hysteresis Current Controller Application in Renewable Energy Based Power Systems

by Sri Suwasti

Submission date: 28-Jun-2023 10:01AM (UTC+0500)

Submission ID: 2123807455

File name: Yunus_2019_IOP_Conf._Ser.__Mater._Sci._Eng._536_012048.pdf (730.29K)

Word count: 3423
Character count: 19291

PAPER · OPEN ACCESS

Overview of Hysteresis Current Controller Application in Renewable Energy Based Power Systems

To cite this article: A. M. Shiddiq Yunus et al 2019 IOP Conf. Ser.: Mater. Sci. Eng. 536 012048



You may also like 19 - Electrical conductivity spectra of he 12 brs reflect hepatocellular carcir

- Lectrical conductivity spectra of hepatic 12 brs reflect hepatocellular carcinoma progression in mice Sachin Shetty, Anushree U, Rajesh Kumar et al.

- The detection of hepatocellular carcinoma (HCC) from patients' breath using canine 4 ant detection: a proof-of-concept study Taya Kitiyakara, Susan 14 mond, Nattawut Unwanatham et al.

- Moderating hypoxia and promoting immunogenic photodynamic therapy by 17 -2 nanobody conjugate nanoparticles for ovarian cancer treatment 12 Qing Zhang, Lian Wu, Shaozheng Liu et al.



Overview of Hysteresis Current Controller Application in Renewable Energy Based Power Systems

A. M. Shiddiq Yunus 1,a, Sri Swasti1, Purwito2

¹ Energy Conversion Study Program, Mechanical Engineering Department, Politeknik Negeri Ujung Pandang, Indonesia

Email: shiddiq@poliupg.ac.id

Abstract. This paper presents an overview of the Hysteresis Current Controller (HCC) application in Renewable Energy Based Power System. The beginning concept of HCC is considered to be formally introduced by Thomas M. Freederiksen and Ronald W. Russel in 1971 that was registered in US Patent No. US3725673. The fundamental principle of HCC is based on the comparison of the instantaneous load current to the instantaneous sine wave reference where the difference between the two is maintained within the defined upper and lower band. There are some advantages of using HCC including simple, insensitivity to load parameters variations, fast dynamic response and inherent maximum current limiting characteristics. Therefore, based on its robustness, HCC has currently applied also in renewable energy based power plants such as PV converter system, Power Electronics System of Wind Energy, and in SMES control system for Wind Energy Application. However, the drawback of HCC system was also discussed in some papers compared with other control systems, for instant HCC is giving high chattering in torque in IM drive test. Therefore the combination of HCC with other controllers also becomes a new trend to improve the applied system that involving HCC as the main controller.

1. Introduction

The beginning concept of HCC is thought to be formally introduced by Thomas M. Freederiksen and Ronald W. Russel in 1971 that was registered in US Patent No. US3725673 [1]. Since that many researcher were attracted to develote the HCC and applied in many power electronics applications. The fundamental principle of HCC is based on the comparison of the instantaneous load current to the instantaneous sine wave researcher where the difference between the two is maintained within defined upper and lower band [2]. A current controller is basically applied to follow the current command of an apparatus successive motor drive, UPS, active filter, etc [3]-[6]. Due to the advanced technology improvement of power electronics, current controller techniques have become popular over the last decades as proposed in [7]-[18]. Moreover, due to simplicity, insensitivity to load parameters variations,

Content from this work may be used under the terms of the Creative Commons Attribution 3.0 licence. Any further distribution of this work must maintain attribution to the author(s) and the title of the work, journal citation and DOI.

Published under licence by IOP Publishing Ltd

² Electric Power Engineering Study Program, Electrical Engineering Department, Politeknik Negeri Ujung Pandang, Indonesia

fast dynamic response and inherent maximum current limiting characteristics [19], hysteresis current control (HCC) is a rather popular one. The fundamental operation of HCC is based on performing the switching signals simply by comparing the actual phase current with a determined tolerance band that is following the reference current with its phase. However, this band control scheme is affected by all three phases not solely by the associated phase only [20].

Typical HCC with its switching responses can be seen in Fig. 1 and 2 respectively.

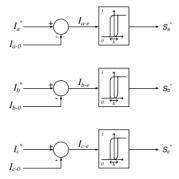


Figure 1. Three-phase hysteresis current control method [21]

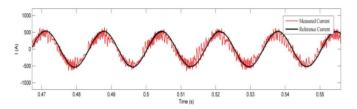


Figure 2. Typical hysteresis current [21]

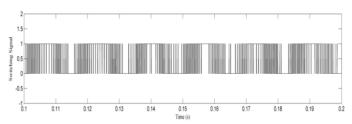


Figure 3. Typical switching response for hystersis current [21]

The effect of interference between phases (referred to as inter-phases dependency) can lead to high switching frequencies. In order to keep the advantages of HCC methods, a phase-locked loop (PLL) is applied to reduce the phase dependency and to maintain the converter switching at its fixed frequency setting level [22].

2. HCC Robustness and Drawbacks

2.1. Robustness and Prominent of HCC

As aforementioned above that HCC is become popular due to its simplicity, independently from rapid load change, dynamic response and inherent maximum current lines in characteristics [19]. Moreover, as mentioned in [23], HCC is the most commonly used technique based on its applicability on nonlinear control techniques, low software requirements, high reliability, and less tracking error. It is proven also in [23] that HCC gives faster response compared to SVPWM techniques whether in no load or with the load for the IM drive test.

2.2. Drawbacks Compare to Other Control Algorithm

Although HCC has several advantages compared to other controls, there are some drawbacks of this control method for instants; HCC is giving high chattering in torque in IM drive test [23] and compare HCC, SVPWM is more suitable for power control of PMSG and also giving better energy dispatch to the grid due to the lower DC link voltage and better reduction of harmonics content of SVPWM [24].

3. HCC Application in Renewable Based Power System

Based on its prominent and advantages, there are many papers introducing the application of HCC in renewable energy based power systems as discussed in [25]-[38].

The booming of renewable energy based power plants implementation such as solar cell (PV) and wind turbine system is not separated from the revolutionary of power electronics devices. The involvement of HCC in the solar power system can be found in many papers, for example in [25], D-STATCOM based on HCC is applied to stabilize the voltage profile of connected PV power plants with the distribution system. In this paper, three common faults condition of voltage sag, voltage swell and short circuit were applied. A method of extracting maximum power from PVs-grid connected using phase angle control and HCC is proposed in [26], where the applied method could not only extracting maximum power from the PVs but also could maintain the THD within the plantary of IEEE. The application of HCC that is combined with ANN in determining he MPPT (Maximum Power Point Tracking) of PV is proposed in [27] and drawn conclusion that the proposed maximum power point tracking control using neural networks maintains accurately the maximum power and shows fast dynamic response against sudden environmental condition changes or disturbances.

Simulation of three levels HCC that employed on four-leg VSI is proposed in [28], the simulation results justify the performance of VSI as a power injector as well as a power conditioner for compensating current harmonics, reactive power, neutral current and current imbalance. D Bini and J.C. Paul in [29] have introduced PV generation with Γ -Z source inverter that supplies AC load for a standalone system.

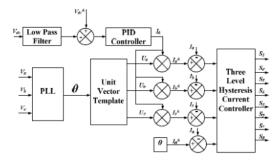


Figure 4. Block diagram of grid connected VSI control with 4 legs [28]

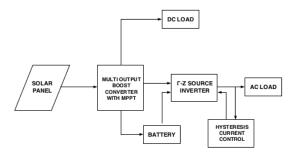


Figure 5. Block Diagram system of PV that applied HCC with T-Z source inverter for supplying AC loads [29]

A proposed formulation of the unified time domain of switching frequency of converters that are connected to a grid is presented in [30]. The formulation is obtained from the general expersion of the switching frequency that used to apply for any mode of operation of a converter that is based on the relationship between the reference AC current and the grid voltage. In [30], three single phases of the current control mode are presented in this paper including static synchronous compensator, boost rectifier and grid interface PMSG based wind turbine generator.

The three levels HCC exhibits reduced switching frequency, dynamic contro 5 apability, and easy implementation. Adaptive HCC for DGs grid connected is also discussed in [31]. The main purpose of the proposed control algorithm in [31] is intended to allow the output of inverter resistant to the fluctuations in the DC input voltage. This kind of inverter is suitable for small to medium scale wind turbines and PV cells to the grid and possible to compensate connected reactive power load.

Application of HCC on wind turbine generator is presented in many papers. As current popular wind turbines are equipped with power electronics such as Doubly Fed Induction Generator (DFIG) and Full Converter Wind Turbine Generator (FCWTG) or so-called type 4 WTG, HCC becomes applicable for wind turbine power electronics systems. In [32], the new vector control of DFIG that is based on HCC is proposed. In [32], synchronization of the proposed control scheme with the virtual grid-flux space vector that is extracted by the quadrature phase-locked loop (QPLL) system. The proposed Identical equidistant-band vector-based hysteresis current regulators (VBHCRs) are then applied to regulate the output currents for both rotor-side and grid-side converters. Implementation of HCC on Superconducting Magnetic Energy Storage (SMES) that is connected to the DFIG is proposed in [33]. The proposed system of SMES Unit with HCC is depicted in Fig. 6.

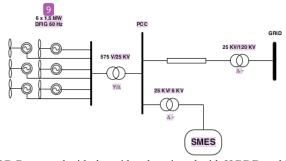


Figure 6. DFIG Connected with the grid and equipped with HCC Based SMES at PCC [33]

In Fig. 6, SMES Unit that is connected at PCC of the DFIG-Grid connected is controlled in two control algorithm scheme as shown in Fig. 7. [33]. The VSI is controlled with HCC where the DC-DC

converter that dictates the charging/discharging energy from the SMES' coil is controlled with the Fuzzy Logic Controller. The application of HCC in SMES Unit have been proposed in many functions such as in improving voltage profile at PCC during voltage sag [33] and swell [34], short load variation [35] and converter faults [36],[37]. Its application on Type 4 WTG is also discussed in [38] for short circuit. Comparison responses and performances of DFIG and Type 4 WTG that is equipped with HCC based SMES is also presented in [39]. A study comparison of HCC based SMES with D-STATCOM during faults at Type 4 WTG is detailed discussed in [40]. The results of the comparison show that HCC-SMES could improve the performance of the wind turbine particularly for correcting voltage profiles at PCC compare to D-STATCOM.

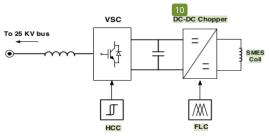


Figure 7. SMES control configuration with HCC and Fuzzy Logic Controller [33]

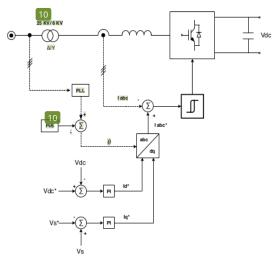


Figure 8. Detailed control VSI with HCC [34]

4. Conclusion

Overview of Hysteresis Current Controls (HCC) on Renewable Energy Based Power System has been discussed in this paper. Based on its benefits including fast response, independency on load current variation, simplicity and easiness implementation has brought it to be widely implemented in PV, Wind, and SMES-Based WTG applications. Most of the literature proposed the technical system of HCC using simulation and/or with practical measurements. Based on the overview HCC and its development such as combination with vector control and fuzzy logic, HCC is still become a promising control system and

open the opportunity in the near future for application on power electronics that equipped in renewable energy based power systems.

References

- T. M. Freederiksen and R. W. Russel.,"Switching Circuit with Hysteresis", US Patent No. US3725673. April, 3, 1973
- [2] R. G. Palaniappan and J. Vithayathil, "A control strategy for reference wave adaptive current generation". IEEE Trans. On Indut. Electronics and Control Inst. Vol. IECI-27, No. 2, 1980.
- [3] P. Ching-Tsai and C. Ting-Yu, "An improved hysteresis current controller for reducing switching frequency", IEEE Transactions on Power Electronics, vol. 9, pp. 97-104. 1994
- [4] D. Xu, J. Gu, H. Liu, and M. Gong, "Improved hysteresis current control for active power filter," in International Symposium on Industrial Electronics, 2003. IEEE, vol. 2, pp. 836-840. 2003
- [5] Q. Yu and D. Shanshan, "A Novel Adaptive Hysteresis Band Current Control Using A DSP for A Power Factor Corrected On-Line UPS", in 23rd International Conference on Industrial Electronics, Control and Instrumentation, 1999, vol.1, pp. 208-212. 1997
- [6] G. Vazquez, P. Rodriguez, R. Ordonez, T. Kerekes, and R. Teodorescu, "Adaptive Hysteresis Band Current Control for Transformerless Single-Phase PV Inverters", in 35th Annual Conference of IEEE Industrial Electronics, 2009. IECON '09, pp. 173-177. 2009
- [7] T. A. Lipo, "Recent Progress in The Development in Solid-State AC Motor Drives", IEEE Transactions on Power Electronic, vol. 3, pp. 105-117. 1988
- [8] P. C. Sen, "Electric Motor Drives and Control Past, Present and Future", in 14 Annual Conference of Industrial Electronics Society, 1988. IECON '88, pp. 534-544. 1988
- [9] B. K. Bose, "Recent Advances in Power Electronics", IEEE Transactions on Power Electronics, vol. 7, pp. 2-16. 1992
- [10] D. M. Brod and D. W. Novotny, "Current Control of VSI-PWM Inverters", IEEE Transactions on Industry Applications, vol. IA-21, pp. 562-570. 1985
- [11] C. Tae-Won and C. Meong-Kyu, "Development of Adaptive Hysteresis Band Current Control Strategy of PWM Inverter with Constant Switching Frequency", in Applied Power Electronics Conference and Exposition, 1996, vol.1, pp. 194-199. 1996
- [12] J. Holtz, "Pulsewidth Modulation-A Survey", in Power Electronics Specialists Conference, 1992, vol.1, pp. 11-18. 1992
- [13] J. Holtz and E. Bube, "Field-Oriented Asynchronous Pulse-Width Modulation For High-Performance AC Machine Drives Operating At Low Switching Frequency", IEEE Transactions on Industry Applications, vol. 27, pp. 574-581. 1991
- [14] S. Fukuda, H. Hasegawa, and Y. Iwaji, "PWM Technique for Inverter With Sinusoidal Output Current", in Power Electronics Specialists Conference, 1988, vol.1, pp. 35-41. 1988
- [15] M. P. Kazmierkowski and W. Sulkowski, "A Novel Vector Control Scheme for Transistor PWM Inverter-Fed Induction Motor Drive", IEEE Transactions on Industrial Electronics, vol. 38, pp. 41-47. 1991
- [16] M. Marchesoni, M. Mazzucchelli, and S. Tenconi, "A Non Conventional Power Converter for Plasma Stabilization", in Power Electronics Specialists Conference, 1988, vol.1, pp. 122-129. 1988
- [17] M. Marchesoni, "High-Performance Current Control Techniques for Application to Multilevel High-Power Voltage Source Inverters", IEEE Transactions on Power Electronics, vol. 7, pp. 189-204, 1992
- [18] J. Li and D. Wang, "Study and Simulation of a Novel Hysteresis Current Control Strategy," in Second International Conference on Intelligent Computation Technology and Automation, 2009, pp. 306-309. 2009
- [19] J. Li and D. Wang, "Study and Simulation of a Novel Hysteresis Current Control Strategy," in

- Second International Conference on Intelligent Computation Technology and Automation, 2009, pp. 306-309. 2009
- [20] M. Milosevic. "Hysteresis Current Control in Three-Phase Voltage Source Inverter", http://www.eeh.ee.ethz.ch/uploads/txethpublications/milosevic_hy-steresis.pdf, accessed: 19 February, 2011
- [21] A. M. Shiddiq Yunus,"Application of SMES unit to improve the perormance doubly fed induction generator based WECS", Doctoral Thesis, 2013. Curtin University, Australia
- [22] L. Malesani and P. Tenti, "A Novel Hysteresis Control Method for Current-Controlled Voltage-Source PWM Inverters with Constant Modulation Frequency", IEEE Transactions on Industry Applications, vol. 26, pp. 88-92. 1990
- [23] T. Mishra, A. Devanshu, N. Kumar, and A. R. Kulkarni, "comparative analysis of hysteresis current control and PWM on fuzzy logic based vector controlled induction motor drive", Power Electronics, Intelligent Control and Energy Systems (ICPEICES), IEEE International, 4-6 July 2016.
- [24] N. Suleyman, Y. Yasa, I. Aksoy, and Y. Sahin," Comparison of SVPWM, SPWM and HCC control techniques in power control of pmsg used in wind turbine systems", 2015 Intl Aegean Conference on Electrical Machines & Power Electronics (ACEMP), 2015 Intl Conference on Optimization of Electrical & Electronic Equipment (OPTIM) & 2015 Intl Symposium on Advanced Electromechanical Motion Systems (ELECTROMOTION). 2015. 2-4 Sept. 2015
- [25] M. Moghbel and M.A.S. Masoum, "D-STATCOM based on hysteresis current control to improve voltage profile of distribution systems with pv solar power", Australasian Universities Power Engineering (AUPEC) 2016, 25-28 September 2016
- [26] D. Menon M.K, "A novel method to extract maximum power from solar panel of a grid connected photovoltaic system using phase angle control and hysteresis current control", International Conference on Electrical, Electronics, and Optimization Techniques (ICEEOT) – 2016, 3-5 March 2016.
- [27] H. Diab, H. El-Helw, and H. Talaat," Intelligent maximum power tracking and inverter hysteresis current control of grid-connected systems", 2012 International Conference on Advances in Power Conversion and Energy Technologies (APCET), 2-4 August 2012.
- [28] O V S R Varaprasad, Bharath Kumar, and D V S S Siva Sarma," Three level hysteresis current controlled vsi for power injection and conditioning in grid connected solar PV systems", 2014 IEEE International Conference on Power Electronics, Drives and Energy Systems (PEDES), 16-19 Dec. 2014
- [29] D. Bini Sherlin and J. C. Paul Immanuel," A PV generation system integrating a hysteresis current controlled inverter for stand-alone applications", in 2014 International Conference on Circuits, Power and Computing Technologies [ICCPCT-2014], 20-21 March 2014.
- [30] S. Gautam and R.Gupta," Unified time-domain formulation of switching frequency for hysteresis current controlled AC/DC and DC/AC grid connected converters". IET Power Electronics, Vol. 6, issue 4, page: 683-692. 2013.
- [31] P.Ghani, A.A.Chiane, and H.M.Kojabadi, "An adaptive hysteresis band current controller for inverter base DG with reactive power compensation", Power Electronic & Drive Systems & Technologies Conference (PEDSTC), 2010 1st, 17-18 Feb. 2010.
- [32] Mansour Mohseni, Syed M. Islam, and Mohammad A. S. Masoum," Enhanced hysteresis-based current regulators in vector control of DFIG wind turbines", IEEE Transaction on Power Electronics, Pages: 223 – 234, 2011, Vol. 26, Issue: 1
- [33] A. M. Shiddiq Yunus, M.A.S. Masoum, and A. Abu Siada," Application of SMES to enhance the dynamic performance of DFIG during voltage sag and swell", IEEE Transaction on Appl. Superconductivity, pages: 5702009, Vol. 22, No. 4, 2012
- [34] A. M. Shiddiq Yunus, A. Abu-Siada, and M. A. S. Masoum, "Application of SMES unit to improve the high-voltage-ride-through capability of DFIG-grid connected during voltage

- swell", 2011 IEEE PES Innovative Smart Grid Technologies, 13-16 Nov. 2011.
- [35] A. M. Shiddiq Yunus, A. Abu-Siada, and M. A. S. Masoum," Improving dynamic performance of wind energy conversion systems using fuzzy-based hysteresis current-controlled superconducting magnetic energy storage", IET Power Electronics, pages: 1305 – 1314, Vol. 5, Issue: 8, 2012
- [36] A. M. Shiddiq Yunus, A. Abu-Siada, and M. A. S. Masoum," Application of SMES unit to improve DFIG power dispatch and dynamic performance during intermittent misfire and firethrough faults", pages: 5701712, Vol. 23, No.4, 2013
- [37] A. M. Shiddiq Yunus, M. A. S. Masoum, and A. Abu-Siada, "Impact of intermittent misfire and fire-through on the performance of full converter based WECS", 2012 22nd Australasian Universities Power Engineering Conference (AUPEC), 26-29 Sept. 2012.
- [38] A. M. Shiddiq Yunus, M. A. S. Masoum, and A. Abu-Siada," Effects of SMES on dynamic behaviors of type D-Wind Turbine Generator-Grid connected during short circuit", Power and Energy Society General Meeting, 2011 IEEE, Detroit, USA, 24-29 July 2011.
- [39] A. M. Shiddiq Yunus, A. Abu-Siada, and M. A. S. Masoum," Effect of SMES unit on the performance of type-4 wind turbine generator during voltage sag", Conference on Renewable Power Generation (RPG 2011), IET, 6-8 Sept. 2011.
- [40] A. M. Shiddiq Yunus, W. Sonong, and S. Abadi, "A comparison study between using SMES unit and D-STATCOM in improving performance of FCWECS during voltage dip," International Journal of Applied Engineering Research, Pages: 19619-19632, Vol. 10, Number: 8, 2015

Overview of Hysteresis Current Controller Application in Renewable Energy Based Power Systems

Renewable Energy Based Power Systems					
ORIGINA	ALITY REPORT				
2 SIMILA	% ARITY INDEX	13% INTERNET SOURCES	16% PUBLICATIONS	7% STUDENT PA	PERS
PRIMAR	Y SOURCES				
1	gfzpubli Internet Sour	c.gfz-potsdam.d	de		2%
2	D. V. S. Current condition systems on Power	sad, O. V. S. R., S. Siva Sarma. " Controlled VSI oning in grid con s", 2014 IEEE Int er Electronics D s (PEDES), 2014.	Three Level Hy for power inject inected solar Pernational Cor rives and Ener	ysteresis ction and V nference	2%
3	www.cit	eulike.org			2%
4	Unwana detection from particular	ciyakara, Susan atham, Sasivimo on of hepatocell atients' breath us on: a proof-of-co th Research, 201	I Rattanasiri et ular carcinoma sing canine sce oncept study",	t al. "The a (HCC) ent	2%

Publication

5	current controller for inverter base DG with reactive power compensation", 2010 1st Power Electronic & Drive Systems & Technologies Conference (PEDSTC), 02/2010 Publication	
6		
7	ies.ieee-ies.org Internet Source	1%
8	Alharbi, Yasser M., and A. Abu-Siada. "Application of UPFC to improve the low-voltage-ride-through capability of DFIG", 2015 IEEE 24th International Symposium on Industrial Electronics (ISIE), 2015. Publication	
9	downloads.hindawi.com Internet Source	1%
10	A. M. Shiddiqyunus, A. Abu-Siada, M. A. S. Masoum, Mohamed F. El-Naggar, Jian Xun JIN. "Enhancement of DFIG LVRT Capability during	1 %

Extreme Short-Wind Gust Events using SMES Technology", IEEE Access, 2020

Publication

11	Submitted to Universiti Teknologi Malaysia Student Paper	1 %
12	Xia Xiao, Hang Song, Zong-Jie Wang, Liang Wang. "A progressive processing method for breast cancer detection via UWB based on an MRI-derived model", Chinese Physics B, 2014 Publication	
13	research.ijcaonline.org Internet Source	1 %
14	www.dovepress.com Internet Source	1 %
15	www.mdpi.com Internet Source	1 %
16	Submitted to K L University Student Paper	1 %
17	pubmed.ncbi.nlm.nih.gov Internet Source	<1%
18	vdocuments.site Internet Source	<1%
19	www.wjgnet.com Internet Source	<1%

Exclude quotes On Exclude matches < 10 words

Exclude bibliography On

Overview of Hysteresis Current Controller Application in Renewable Energy Based Power Systems

GRADEMARK REPORT		
FINAL GRADE	GENERAL COMMENTS	
/0	Instructor	
PAGE 1		
PAGE 2		
PAGE 3		
PAGE 4		
PAGE 5		
PAGE 6		
PAGE 7		
PAGE 8		
PAGE 9		